

The Grove Menus Point of Sale (POS) system is fully integrated with our other products. This means that all daily, static, restaurant style, specials, and any other menu items you use in Grove Menus will, in real time, be synced with the POS. The production data and resident information from Grove Menus will also sync automatically. This means a simpler experience and greater flexibility to make changes on the fly.

The POS allows users to take orders table side, at the register, from a resident's room, or anywhere you have an internet connection.

No Set Up Fees

• The Point of Sale is easy to get started with. There is no big installation or setup necessary. Everything can be done via a phone, tablet, or computer. The system can be used with or without a ticket printer. If you use a ticket printer, we make it easy to connect it to the app. The training and set up process is done over the phone or a zoom call. We can have you up and running in less than an hour.

Small Monthly Fee

• No need for large contracts and big payments. With a system that is seamless and easy to use we charge a simple flat monthly fee.

Full Integration with the Menus

• Unlike other Point of Sale systems, ours is built on top of the menu. This means that everything is connected in real time and there is no need to manually input menu items or worry about errors between systems.

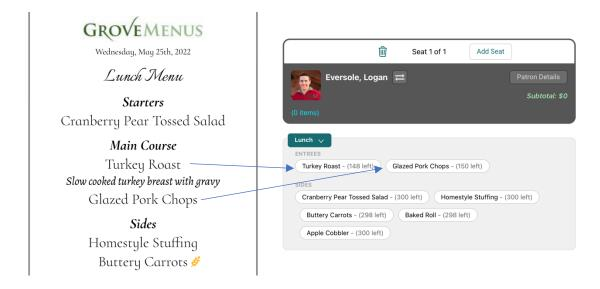
Hardware Costs

- The system works on both Android and Apple tablets and phones. A ticket printer can be used but is not necessary.
- \$500 \$2000 average hardware costs per facility.

FEATURES

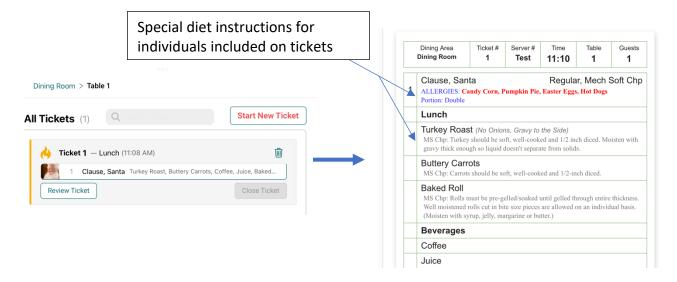
Menu Integration:

Automatic and seamless integration for all menus and menu items from Grove Menus to the Point of Sale. Any change made in Grove Menus on the Menu immediately updates onto the POS.



Special Diets:

Any of the special diets from Grove Menus can be selected for the resident and those restrictions show up on the ticket that the kitchen sees. This is all done automatically.

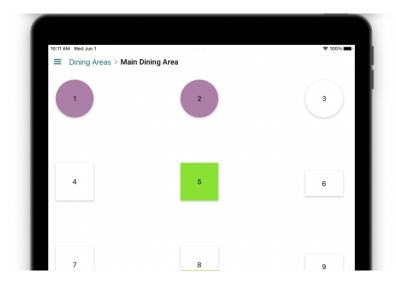


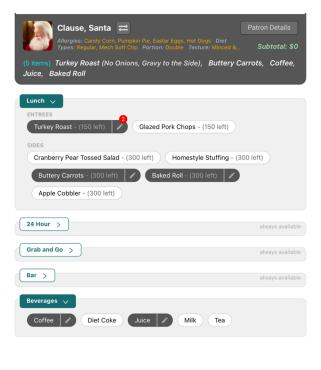
Order Taking:

Select Resident, the available options for that resident pull up and selections are made. Notes or edits to each individual item can be made to handle special requests.

Dining Rooms and Tables:

Set up a custom schematic for tables for multiple dining rooms.





Resident Module:

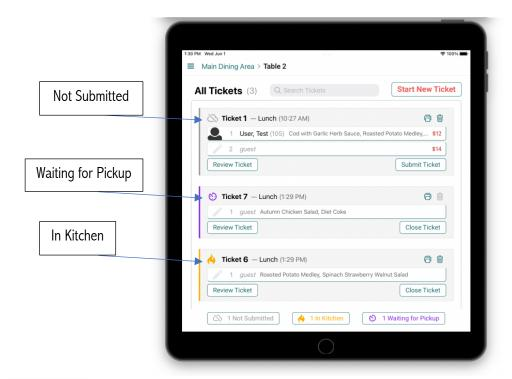
Information on residents can be stored and that information is reflected on the throughout the point of sale.

Items marked with an asterisk (*) are required Resident Info Diet Type* Intake Precautions First Name Entered Date Middle Name Clause Special Instructions Autocheck on Residents Page Height (in inches) Room Weight (in pounds) Birthday Adaptive Equipment Texture Minced & Moist Candy Corn, Pumpkin Pie, Easter Double 💠 Upload New Photo

Edit Resident

Order Tracking:

Track the status of an order from start to finish, notifying kitchen of submitted ticket, notifying server that order is Ready for Pickup, and completed.



Reports:

Get insights into what were the most popular entrees, number of guests, resident missed meals, etc.

